SAM® MS 3S GS Style

spaces for human innovation

1/5 HP 3-Speed Fan Powered Filter Module Low Sound, Economical

SAM MS 3-S Fan Filter Units provide quiet performance and economy while delivering 90 FPM airflow velocities, perfect for most cleanroom applications. Base design includes a 99.99% efficient HEPA filter, a prefilter and a 3-speed switch with an off position which disables the unit while servicing.

Housings are fabricated from steel with a white powdercoat finish and include seismic clip suspension points.

The 1/5 HP motor blower is a forward curved direct drive motor/blower assembly with isolation mounts. Units are available in 115 Volt (60 Hz) and 277 Volt (60 Hz).

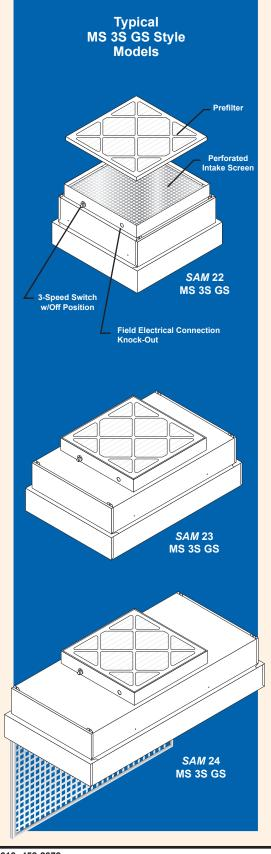
Final filters are protected with a white epoxy diamond pattern grille and are tested according to accepted procedures as described by the Institute of Environmental Sciences (IEST) and/or ISO standards. The standard HEPA filter is 99.99% eff. and an ULPA grade 99.9995% eff. filter is available as an option.

A polystyrene eggcrate grille in an anodized aluminum frame hinged to open is included, permitting removal of the filter without removing the unit from the ceiling. Optional perforated stainless steel or aluminum grilles are available.

Other popular options include an 8' power cord (115 Volt only). Refer to the back of this section for more options and accessories.



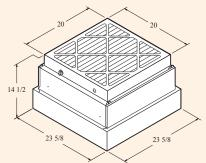
SAM is a registered trademark owned by Clean Rooms International



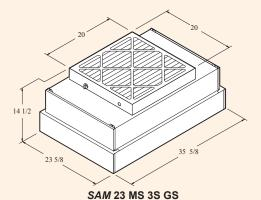
cleanrooms international

Specifications for SAM® MS 3S GS Units

spaces for human innovation



SAM 22 MS 3S GS



GS Style Filter Data: The HEPA Filter is designed for 90 FPM average face velocity @ initial 0.47 w.g. and has a rated efficiency of 99.99% @ 0.3 micron or larger.

An anodized aluminum frame holds the 53mm media which is protected by a diamond pattern white epoxy coated steel grille. Final filters are replaceable from roomside.

Access Port: This port is located in the center of the filter element face and is used for introducing an upstream challenge or measuring static pressure.

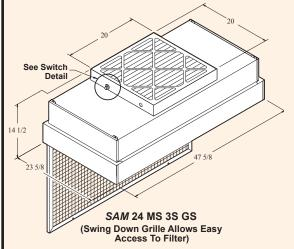
Air Flow: Airflow ranges from 340 to 640 CFM for a 2 x 4 unit and 220 to 340 CFM for a 2 x 2 unit. At 90 FPM, CFM is nominal 510 on a 2 x 4 and 220 on a 2 x 2 unit respectively.

General Information:

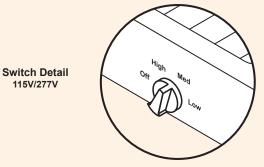
Standard Ceiling Size: All 2' x 4' models are designed to fit a nominal 2' x 4' ceiling grid with a 22.5" x 46.5" standard opening.

Sound Level: At average face velocity of 90 FPM measured 30" from face of filter, sound level is approximately 50-52 dba with less than 45 dba ambient sound level. Field conditions, voltage and method of testing could produce different results.

Popular Options: Refer to a following page for a list of popular options.



Motor Data						
Motor	Voltage	Hz	Amps			
			Low	Med	High	
1/5 HP	115	60	1.45	1.95	2.85	
1/5 HP	277	60	.52	.71	1.1	
(1) Line voltage can affect actual start-up amperage						
(2) Use standard NEC tables for sizing circuits						



Replacement Filters				
Mfg. Code	Description			
302201	2 x 2 GS Style HEPA Filter, 99.99% eff. @ 0.3 micron			
302204	2 x 2 GS Style ULPA Filter, 99.9995% eff. @ 0.12 micron			
302214	2 x 3 GS Style HEPA Filter, 99.99% eff. @ 0.3 micron			
302215	2 x 3 GS Style ULPA Filter, 99.9995% eff. @ 0.12 micron			
302200	2 x 4 GS Style HEPA Filter, 99.99% eff. @ 0.3 micron			
302203	2 x 4 GS Style ULPA Filter, 99.9995% eff. @ 0.12 micron			
302190	Prefilter 20" x 20" x 1", 30% ASHRAE eff., pleated type			



spaces for human innovation

Ordering Information for SAM® MS 3S GS

Base Model (Ordering Information) HEPA Model or Motor Mfg. Code Size Voltage Weight Style Description Filter SAM 22 MS 3S GS* 302201 72 lbs. (32.7 kg.) 12341 GS 2 x 2 115 1/5 HP 12342 SAM 22 MS 3S GS* GS 2 x 2 277 1/5 HP 302201 72 lbs. (32.7 kg.) 12345 SAM 23 MS 3S GS* GS 2×3 115 1/5 HP 302214 83 lbs. (37.6 kg.) 12346 SAM 23 MS 3S GS* GS 2×3 277 1/5 HP 302214 83 lbs. (37.6 kg.) 12349 SAM 24 MS 3S GS* GS 2 x 4 115 1/5 HP 302200 91 lbs. (41.3 kg.) 12350 SAM 24 MS 3S GS* GS 2 x 4 277 1/5 HP 302200 91 lbs. (41.3 kg.)

Popular Options: (Consult with factory for other possible options)

Speed Control: □ SAMLink Remote Speed Control System □ Solid State Variable Speed Controller, 120v only Final Filters: □ 302204 2 x 2 GS ULPA Filter 99.9995% eff. □ 302214 2 x 3 GS ULPA Filter 99.9995% eff. □ Air Flow
□ Solid State Variable Speed Controller, 120v only Final Filters: □ 302204 2 x 2 GS ULPA Filter 99.9995% eff. mounted in grille frame (Light Indicates Power to Motor) 19703 GS/CRF Style Red Pilot Light w/Pressure Switch - factory mounted in grille frame (Light Indicates
Final Filters: □ 302204 2 x 2 GS ULPA Filter 99.9995% eff. □ 19703 GS/CRF Style Red Pilot Light w/Pressure Switch - factory mounted in grille frame (Light Indicates
□ 302204 2 x 2 GS ULPA Filter 99.9995% eff. Switch - factory mounted in grille frame (Light Indicates
302204 2 X 2 GB OLIVAT IRCI 77.777370 CH.
7 202214 2 2 CC H DA E'1, 00 00050/ C Air Flow)
1 302214 2 x 3 GS OLFA Filter 99.999376 ell.
□ 302203 2 x 4 GS ULPA Filter 99.9995% eff. Air Conditioning Mixing Box:
Prefilters: ☐ 19958 Slanted Top with 10" Duct Collar
□ 302197 Extended Life Prefilter 20" x 20" x 2" □ 19959 Slanted Top with 12" Duct Collar
Grilles 1/8" Round Perforated: (40% open area)
☐ 19506 2 x 2 CRF Anodized Alum. Grille and Frame ☐ 19948 Square with (2) 12" Duct Collars
19507 2 x 4 CRF Anodized Alum. Grille and Frame Miscellaneous:
☐ 19508 2 x 2 CRF Round Perf w/1/8" Holes, White ☐ 703902 8' Power Cord 110-120V Only
Powdercoated Grille and Frame Goddan
☐ 19509 2 x 4 CRF Round Perf w/1/8" Holes, White ☐ Magnehelic Gage: Refer to the Back of this Section
Powdercoated Grille and Frame Static Control: Refer to the Back of this Section
☐ 19511 2 x 4 CRF S.S. Round Perf Grille w/Anod-
ized Alum. Frame Comments:
☐ 19512 2 x 2 CRF S.S. Round Perf Grille w/Anod-
ized Alum. Frame
□ 19514 2 x 4 CRF S.S. Perf Grille w/S.S Frame
<u>Duct Collar Adapters:</u>
19950 10" Duct Collar Adapter
19951 12" Duct Collar Adapter
10052 Side Load with 10" Duet Coller NOTE: Duct collar adapters #19950 & #19951 may be used without
19953 Side Load with 12" Duct Collar boxes, pilot lights, and adding other electrical components
19955 10" Top Load Duct Collar Adapter
19956 12" Top Load Duct Collar Adapter

^{*} UL Listed

³ Speed Switch Standard on all Models

